

# The Burl

A monthly newsletter for the Willamette Valley Woodturners e-mail: wvwturners@gmail.com We are also on Facebook



Member chapter

Volume 27, Issue 11

A non-profit/501(c)(3) corporation

November, 2023



Next Meeting: 6:30-8:30 PM, November 9, 2023 Salem 50+ Center

### **November President's Message:**

Hello Willamette Valley Wood Turners!

Well, I still have lots of leaves on most of my trees. But I am guessing that's about to change. Yup, get out the rakes and blowers, here it comes! The colors are so vibrant, especially on a sunny cool day.

Ok, the nominations are set for the next Officer election. Deepest thanks to Kip Allen for stepping up as a nominee for Vice President. Thought we were in for some challenging times without an officer for that position...

For our remaining open positions, we still have the nominees individually for the positions of Secretary-Chris Burk; Membership Director-Jeff Wimer; and Larry Curry stepping up to President from VP. Of course, Dick Powell remains true to the Treasurer position and a fine job he's doing. Thanks Dick! Our At-Large field has gotten smaller by one. Bruce Stangby has decided to take his name out of the hat. His reasons are his own, but I am grateful for all the years and time and effort Bruce has provided support for the club and members. Big THANKS to Bruce!

And of course, the remaining nominees for the At-Large position are Randy Nichols, Mark Choitz and Warren Gookin. Thanks guys!

It's an interesting thing to note we have had as many as four members step up for the one position of the At-Large Board member. When the Board chose to amend the Bylaws to include the Membership Director, we considered adding two new At Large positions. But considering what problems we were having just getting the officer positions filled that we considered it would be easier to stick with the seven positions and keep it simple. With this abundance, the board will be considering amending the Bylaws one more time to include the two new At-Large positions. While it is not a concluded idea, I am grateful for the members who are stepping up to be in the leadership role. This should not be a club run by the few.

For the November meeting we will be voting on the individually nominated positions as a clear slate using a raise of hands to conclude the vote. For the At-Large position, we will be handing out ballot slips with the three names to vote upon. There will be an open floor for the three nominees to introduce themselves and answer any questions.

My hope is to have some volunteers step up at the meeting to help handle the ballots and counting. Assuming the timing goes quickly, the ballots can be collected within a few minutes and counted while the Show N Tell is presented (Thanks again Chuck). So perhaps by the end of Show N Tell we will have the count and will announce the new At-Large Member.

Just hold onto your hats for when we get the Board to discuss the addition of 2 more At-Large positions. Although there will be two members who are not voted in, all of them have concurred they are willing to serve as At-Large board members as the Board determines that outcome. Feel free to voice your own opinions on how many At-Large positions you would like to have as representatives of your club. I know I have heard the other side of that coin as too many cooks can't make a soup. Knowing the nominees we have for this election I am really wishing I did not have to select just one. I want them all On Board!

Looking forward, The **Empty Bowls** event is almost upon us. November 16<sup>th</sup> to 19<sup>th</sup>.

A big THANK YOU to all the folks who have collaborated on fitting wood lids to the ceramic vessels. I have seen many of them and you guys did a great job. If anyone still has vessels and lids, we need to get them to the Willamette Arts Center folks asap. They run pricing a bit sooner than we do as they have a lot of stuff. There will be a last chance to bring your wood donation items to this next meeting November 9th. OR if you can bring your items to the Sawdust Session on the Sunday November 12<sup>th</sup>, we will get them through the pricing committee that day. Reminder! We can use help on the pricing committee. So far, I only know Darcy and I will be doing it from noon on, on the 12<sup>th</sup>. Please join!

I have the signup boards for general volunteering and see the general volunteering is a bit light. Please be sure to see the signup boards at the meeting. If you want to join in but not going to the meeting, please feel free to email me prezwyw@gmail.com

The signup for demonstrating is also light. So far just Paul and I are on the board. Thanks to Paul, we have his lathe available. This is a great opportunity to talk up woodturning and meet potential new members.

The November meeting looks like it will be a good one with **Jimmy Allen** of D-Way Tools. I have seen a couple videos he has out there and he is a good demonstrator. And yup, he might even have some of those great tools for sale.

Our December Meeting will be a great way to end the year with Reed Gray demonstrating. His years of experience always come through with words of wisdom and inspiration.

Regarding the **AAW Portland International Symposium in May 2024**, Larry Curry, Mark Choitz, and I went up to Portland to meet with Dale Larson, several other club representatives in Portland, and a representative of AAW, Jen Newberg. It was mostly a publicity gathering with the intent to shoot some videos of our leaders for the AAW. But it was great to spend time with everyone outside of the actual world of lathes and wood.

Some interesting highlights include that the event happens May 23 - May 26<sup>th</sup> at the Oregon Convention Center. This year's theme is "Common Roots." One of the featured POP artists is Kevin Jesequel who came to WVW and did the demo on open sided vessels. He's having quite a year considering he was also featured on the AAW magazine back cover. And of course you can get your own pieces entered into the Instant Gallery!

If you want to attend but minimize travel, there should be a block of rooms on a discounted basis at the Hiatt Regency which is right across the street. Also, there are many ways to volunteer if you want to support the effort.

What's going to be there? I haven't seen the demonstrator list yet, but Dale says it will be great. Don't forget there is a trade show with all the latest tools, jigs, supplies and associated things helpful or necessary to turning. Of course there will probably be a raffle for a lathe or two. And remember who got one last time at the Oregon Symposium? Yup one our own members! You could be next!

I am sure I left something out of this note, but there is always next month. Oh yeah, my last chance as a president!
Stay Sharp for Happy Turning!
Marc

**Upcoming Presenters and Events** 

<u>Date</u>	Presenter/Event	<b>Topic</b>	Follow-Up/notes	
11/9/23	Jimmie Allen	Lidded boxes and tool demo	Jimmie will bring a selection of the excellent D-Way/Boxmaster tools for sale! (See note below)	
11/12/23	Sawdust Session	As needed	9 AM-3 PM-ish, Darcy Tataryn's Studio Pricing of Empty Bowls will take place about noon. All help appreciated!	
12/14/23	Reed Gray	Threading Jig		

12/17/23	Sawdust Session	As needed	9 AM-3 PM-ish, Darcy Tataryn's Studio Wear your nametag and come learn or teach or practice or visit. May get to try your hand at threading!
1/11/24	Sally Ault	Lidded Sea Urchin Boxes	

## **November presenter: Jimmie Allen**

Jimmie Allen is a long-time northwest resident and currently resides in Bremerton, WA. Jimmie discovered woodturning during his semi-retirement as a finish carpenter. He joined the OPCAAW club in 2003 and was instantly hooked he went on to serve 7 years as the club's Vice President of Training.

After experimenting with various wood turning aspects, Jimmie was drawn to the challenge that wood boxes presented. Since then, he has concentrated his efforts on improving technique, wood selection, design/shape and proportion. Through this journey, Jimmie also found another creative outlet - the design and crafting of box making tools that helped him to create his signature style of boxes.



He is also the owner of D-Way Tools.
Jimmie's philosophy is

that we all start at the same place and it's important to keep it simple – "If you put in the time, you'll get there". He appreciates the opportunity to encourage and motivate people by sharing his experiences and techniques through demonstrations and sawdust sessions.

Jimmie will be bringing new and blemished tools for his display table. He will take credit cards for the new tools but can only take cash or checks for the blemished tools.



Note from Jeff Zens

#### Boxmaster and D-Way Tools https://d-waytools.com/

As a professional woodworker, quality tools are important to me. When I started making furniture, American-made (and Western-style tools generally) were of mostly poor quality, with a few notable exceptions. That was a half-century ago, and fortunately a lot has changed. Manufacturing processes and metallurgy have both evolved, resulting in quantum leaps of quality, functionality and longevity.

The same can be said for woodturning tools. Carbon steel has gone the way of the buggy whip, and bluing our tools as we grind is no longer the stuff of nightmares. New, harder alloys offer much longer edge life, meaning fewer trips to the grinder.

Jimmie Allen, our November presenter, offers a great selection of tools, and rumor has it that some will be available at the meeting. When I teach furniture making classes, I am frequently asked my opinion about one tool or another, and I do not offer opinions about tools I don't

own and use. I have no problem saying "I don't know."

I own and use both D-way and Boxmaster turning tools, and I think they're great. They are not inexpensive, but they ARE very high quality, the edges last, and used properly they leave a very nice surface behind. I haven't yet spoken to a turner who has a bad thing to say about these tools, unless they sell their own.



If you're looking to increase your tool inventory, you could do a lot worse than grabbing something from Jimmie's inventory, with the added advantage of zero shipping costs.

That's my unpaid and unsolicited review of these tools, for what it's worth. Hope it helps!! ~~ Jeff Zens. Past President

Editor's note: Both Eric Lofstom and Kathleen Duncan are huge proponents of the D-way tools and used them extensively in their demos for WVW. And, I've heard the 'blemishes' can't be found by mere mortals...

#### WVW Cash (and check) handling procedure

Jeff Zens-Past President

A number of years ago, the club experienced some difficulties determining who paid for a weekend turning class because some of the fees were paid in cash. This incident pointed out a deficiency in how we handle cash - we had been extremely lax in our accounting. When the bylaws were revised in 2021, an addition to the treasurer's duties was created: developing and distributing cash-handling procedures Club-wide. The procedures have been in place since that revision, and at the last board meeting we decided a quick reminder would be appropriate.

The "official" language is long, so I will summarize it here. In essence, a club member should **expect a paper receipt** every time a cash transaction involving a club asset occurs, with one notable exception. The exception is purchasing raffle tickets at the door during monthly club meetings. Other cash transactions where receipts are REQUIRED include **membership dues**, **glue**, **AnchorSeal and Walnut oil sales**, **and paying for classes** when offered.

One quick side note: as the Craft Supply coordinator, I don't issue cash receipts for your orders if that is how you pay. The reason for this is simple: no club asset is involved in this process. I pay for the order personally when it goes to Craft Supplies USA, and you reimburse me when you pick up your items.

I would be happy to answer any questions that might arise, so feel free to get in touch!

October Sawdust Session: Well, I counted at least 25 souls during my time at the Sawdust Session last month and I'm sure a few more took advantage of the extended afternoon time after I'd gone. Darcy has added a couple more lathes for use downstairs at his studio so there is plenty of room at the event (well done Darcy!).

Beyond the wide range of projects being turned, Marc V did a demo of his Beal Buffing system and took a nice looking bowl to a high shine in a very short time. One of the tips that stood out to me regarding its use was the need to break up the wax on the wheels a bit after they've sat for a while as the wax gets slightly crusty. Thanks Marc!

Jeff Z also shared his technique for sharpening his negative rake scrapers. One of his main pieces was that he has dedicated platforms for this purpose with one leaning down to get the burr he desires. Thanks Jeff!







































## **October meeting notes:**

**Pres. Marc** gavelled the meeting to order at 6:30 immediately following with the Pledge of Allegiance. 52 people were in attendance at the beginning of the meeting.

- -A motion was made to keep the dues for 2024 at \$35. The motion was seconded and passed on a voice vote.
- -A motion was made to adopt the position of Membership Director as written into the bylaws. The motion was seconded and passed on a voice vote.
- -The slate of candidates for the board positions for the upcoming year was reviewed with Kip being nominated, seconded, and accepting the nomination for VP to be included in the list (see list in Marc's note above). The vote will take place at this month's club meeting.
- -The Empty Bowls event was reviewed with praises for the number of bowls and a call for more lids and volunteers to demo and represent the club at the event (you get to answer questions and share info and hobnob).
- -The Sawdust Sessions going until around 2 PM were reviewed with the Oct edition including sharpening of negative rake scrapers and help with thin wall turning.

**Jeff Z** announced the Craft Supplies order was sitting at around \$630 (Jeff generally puts out a note when the club reaches \$1K calling for any last minute additions.)

**Show 'n Tell:** Chuck led the group through a look at the excellent items including the lids for the ceramic pieces, Bruce's lidded box with finial, Terry's tall hollow forms with windows (he shared that the windows are inspired by windows from other countries), and Dick's precise inside out piece. (see pics below)

## **Presenter: Kathleen Duncan**

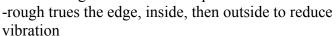
One of the skills requested to be demonstrated at this, her second visit, was her thin wall turning. With this in mind, she had a small piece of madrone chucked up when she began.

She began by reviewing a bit of her history noting that as a young girl, she watched her father turn on a lathe, but it wasn't even a consideration that she would be allowed to partake in the craft. After his passing, she

inherited the ShopSmith as she was the only child that showed interest. Using it scared her and so she shelved the idea for many years until she got the opportunity to join the turning club in Vancouver in 2005. She got more and more involved in her club and AAW and has been turning and demonstrating ever since!

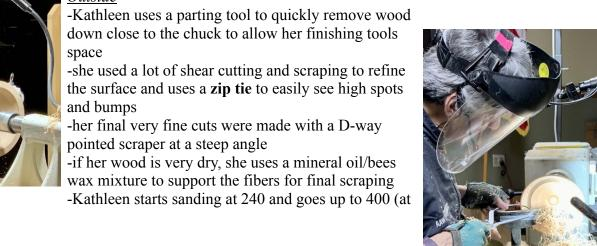
(The following are a list of notes that I took. Kathleen generously gave the club some 5 pages of notes found in the "Presenter Files" section of the Members Only page of our website.)

-safety: clean shop and excellent air filtration are a must; she does not wear a mask for the small items she turns by choice (does wear good safety glasses); she wears fingerless gloves to deal with the hot shavings and her cold shop



-she epoxies wood to a nut that fits on her live center which she uses to help reduce vibration *Outside* 





least) *Inside* 

-close flute completely to cut groove to support bevel



-THIN! Kathleen shoots for 3mm and checks constantly with digital calipers (link found in files)

-with dry wood, can only go about ½" at a time; wet-goes up to an inch -described a motorcycle throttle move with handle- start closed then roll open as you go into bowl

-Kathleen uses small Boxmaster curved scrapers to get final thickness and said getting an even thickness is toughest on the curved portion


-to sharpen her tools, she uses her RoboHippy platform and writes the angles on her tools

#### <u>Foot</u>

-Kathleen did not demo how she does this but said she likes to use her vacuum chuck but cautioned us that strong suction could collapse the thin bowls

-she said that precise fitting jam





chucks work the best

#### Piercing

-showed her homemade desk top filtration: an inline fan (think bathroom fan) in a box with an activated carbon filter

-Kathleen showed a variety of cutters including 90, 45, and 0 degree dental tools preferring the 0 and 45 degree ones for ease on her hand

-the cutting tools themselves can be bought on eBay for under \$20 (not the straight one; it's a high end specialty tool)

-the dental tools spin at between 300K and 400K; Dremel style and micro motor tools go between 30K and 80K

and don't work well for cutting but are fine for texturing

-other important components were quick connectors for air lines, regulators for even air flow, a small compressor, and lots of bits (used to only be available from dental supply sites, now found many places)

-Kathleen referenced an article called "Piercing on the Cheap" (I got numerous hits with this search as well as to "cheap piercing" with articles and videos. Note: add

"woodturning" to your search or you'll get mostly body piercing...)
-she said to practice on thin wall "oops" pieces and tongue depressors



Art
-any will do;
coloring
sheets, pics,
etc
-if applying
directly to
bowl, wad up
first; allows it


to bend all

#### ways

-if carving sections, use a "polar graph" to lay out more or less even segments

-to accentuate design, pierced "blobs" should outline and imply the edge of image (see the moon in the pic of examples of styles)







#### -keep space between blobs even




- -there are many styles of blobs-hexagons, circles, blobs, lines, rectangles, arches, small, large, textured between, etc
- -Kathleen often accentuates the grain of the wood with her piercing
- -she often lightly draws grids on her pieces to reference
- -complete the sections at the same time; if completing one at a time completely, the blob style and size will vary more obviously



#### **Sanding**

-Kathleen said this step takes the longest time





-she has collected a ton

of tools looking for the best for the various jobs

- -she uses the micro motors a lot for this step
- -she uses fine rasp/files from Harbor Freight a lot as well as little discs and flaps and burrs
- -finally, if a piece is moving a lot, she uses balloons as a mold to bring it back

Again, Kathleen has given us a ton of info found here

https://www.willamettevalleywoodturners.com/Secure/Files/Presenter\_Files/Kathleen\_Duncan\_Piercing\_supply\_list.pdf

At the very bottom is a long video featuring Glynn Cox. In it, he shows how to put together a system very much like that used by Kathleen. This is the link <a href="https://www.youtube.com/watch?v=5P8Zh\_pI-tU">https://www.youtube.com/watch?v=5P8Zh\_pI-tU</a>

Thanks again Kathleen! It is a pleasure to spend time with you and we appreciate you making this seem doable!



# Gallery:





Some of Kathleen's pieces.





Willamette Valley Woodturners Board Meeting Minutes August 7, 2023

Present: President Marc Vickery; VP Larry Curry; Secretary Brian Skaar; Board member Randy Nichols; Membership Director Darcy Tataryn
Meeting called to order at 6:00PM

- 1. Minutes from February Board meeting reviewed and accepted
  - -published in August Burl
- 2. Treasurer's report reviewed and accepted
- 3. Membership Director position discussion/decision
  - -Darcy was able to give insights into how the position has been going
  - -Jeff Zens wrote up two versions of the position for board members to consider
- -single paragraph position description must be voted into existence by members; job description will be an appendix item and can be altered by the board
  - -unlimited term version thought to be good for continuity (knowing members and members knowing MD)
  - -person needs to have some skills with computer tech
  - -Darcy found the rosters and Excel set up pretty complex
  - -the job will require a lot of timely communication
  - -motion was made to create the position, 2nd made, vote passed
    - -overview and job description to be published in Aug Burl and introduced at Aug meeting
    - -position creation to be voted on by members at Sept meeting
- 4. Discussion: reimbursement to Mark Choitz for Beads of Courage beads used by members and others to create boxes for program
  - -Mark requested to not be reimbursed for the 2023 event, but would accept funding for 2025 effort
- 5. Discussion: board job descriptions
- -the extensive Membership Director bullet point job description was seen as an excellent resource and it was thought similar descriptions for all the board positions should be included in the bylaw appendices.
  - -current members of the board were encouraged to begin their own lists of duties
- 6. The WVW Scholarship program decision was tabled
  - -Marc plans to revisit plan in 2024 after current term ends
  - -initial thinking is that it target young turners and only be offered once a year
- 7. Next board meeting set for Oct 11, 2023

Meeting adjourned 7:15PM Submitted: Brian Skaar-Secretary

Willamette Valley Woodturners Board Meeting Minutes October 11, 2023

Present: President Marc Vickery; Past President Jeff Zens; VP Larry Curry; Treasurer Dick Powell; Secretary Brian Skaar; Board member Randy Nichols and Bruce Stangby; visitors Henrik Aberg, Warren Gookin, Chris Burke, and Jeff Wimer

Meeting called to order at 6:00PM

- 1. Minutes from August Board meeting reviewed and accepted
  - -to be published in Nov Burl
  - -discussed reviewing, revising, and accepting meeting notes via email for quicker Burl publication
  - -members generally in favor
- 2. Motion to maintain \$35 yearly dues made (Larry), seconded (Bruce), and passed on vote
- 3. Money handling procedures reviewed
  - -any money transactions are to follow written procedure (exception of raffle)
- -issue has come up with new members not sure who they paid and money tracking not being done in timely way by those handling it
  - -other cause for issue has been for class payments
- -procedure is to use a three page receipt booklet with one copy going to buyer, one copy going to treasurer, and one copy staying in booklet
- -should be used for supplies sales (glue, anchorseal, walnut oil, etc), membership, classes and other transactions with the club
  - -short article to be written for Burl
- 4. Membership Director bylaws change reviewed
  - -will be voted on at Oct general meeting
- 5. Rosters clean up
  - -Henrik will meet with new M.D. to teach how to maintain rosters found in Dropbox
  - -will also meet with Darcy in the interim for immediate needs
  - -issue arose due to need by webmaster (Jeff) to assign access credentials to old and new website
- 6. No VP candidate protocols discussed
  - -noted that some duties (procuring presenters) can be done by other board members
  - -missing puts board out of compliance for voting/decision making
  - -position cannot be assigned
  - -one strategy is to go a month without meeting or presenter so membership sees need
  - -one board member doing both jobs would require rewrite and passage of bylaws
  - -plan to present situation to membership with former VPs describing their experience
  - -concern for difficulty in getting presenters seen as holding back volunteers
- \*strategies to getting presenters will be shared including looking back at previous Burl editions for candidates and connecting with other clubs for suggestions and sharing presenters
  - -notes in bylaws appendix section of detailed description of board jobs again suggested
- 7. List of board nominees reviewed
  - -At-large position is not term limited but must be voted on each year
  - -candidates will be announced and published in Burl for November vote
  - -other candidates can still be nominated up to the day of the vote
- 8. Treasurer Report
  - -report is on Dropbox for board review
  - -was reviewed and accepted
  - -January's report will have a recap of the year and a projection of coming year's expenses and income
  - -members can inquire about finances with board members

Meeting adjourned 7:24 PM

Submitted: Brian Skaar-Secretary

**Chain Sharpening Service** from Jeff Zens: I have an electric chain sharpener and can accurately sharpen your chains and adjust depth stops for your saw chains. This service will restore the chain to "factory-new" condition. Most chains for 18" and shorter bars can be sharpened for \$10.00. Longer chains (up to 30" bars) are \$20.00 Badly damaged chains might be a little bit more. I will also tell you if the chain has reached the end of its useful life, and will not sharpen a chain beyond that point. This price is <u>only</u> available for club members.

## Supplies-See Jerry Lelack at club meetings

The club purchases a few supplies in bulk and sells them to members at club cost.

- \*CA superglue (\$7), black or brown superglue (\$10) accelerator (\$10).
- \*Half round protractors (\$6) used to measure the angle ground on a tool
- \*Depth gauges (\$5)
- \*HSS 1/4" x 8" Round Tool Bits rods
- \*Anchorseal (\$9/gal) and walnut oil (\$20/gal) are available through **Jeff Zens**. You will need to bring your own gallon containers; contact <u>Jeff</u> to make arrangements.

## **Wood Gathering**

Anyone who learns of a tree or log that is available to the club should notify **Randy Nichols**.

## **From Terry Gerros**

I am a distributor for Stick Fast CA glue, Sharpfast Sharpening systems, the Holdfast vacuum chucking system and Saburrtooth Carving bits. If you have an interest in these products, give me a call or send me an <u>email</u> for details.

#### **Club Member Discounts**

- Club Member Discounts at Craft Supply: The club's order is processed the Monday following our Club meeting if it equals or exceeds \$1,000. Craft Supplies offers us a 10% discount <u>plus</u> free shipping on almost all items (lathes and other heavy items are excluded) and occasional additional discounts on certain other items and quantity purchases. If you order from Craft Supplies current sale items, you will receive the club discount in addition to the sale discount, making many items available at very attractive prices. For detailed instruction for ordering see the article in the **January 2022 Burl**, available on the club's website. Questions? See <u>Jeff Zens</u>.
- Club members are registered with **Klingspor's Woodworking Shop** at <u>www.woodworkingshop.com</u> or 800-228-0000. They have your name and will give you a 10% discount.
- If you show your club card at checkout time to the cashier at **Woodcraft** in Tigard they will give you a 10% discount (May not apply to some machinery).
- Exotic Wood is offering a discount of 15% off any orders placed at: <a href="www.exoticwoodsusa.com">www.exoticwoodsusa.com</a>. (This includes sale items and free shipping on orders over \$300). Use promo code ewusaAAW
- **Gilmer Wood** now offers our club a 10% discount on purchases made there. If you haven't been to Gilmer's, it is well worth the trip to Portland, if only to make your mouth water and make you cry if you leave empty handed.

## Club happenings in our area

(Please visit the club's website listed below for additional information)

Northwest Woodturners (Beaverton, OR) www.northwestwoodturners.com

Cascade Woodturners (Portland, OR)

www.cascadewoodturners.com

Beaver State Woodturners (Eugene, OR)

www.beaverstatewoodturners.com

**Oregon Coast Woodturners** (Newport, OR)

www.oregoncoastwoodturners.com

Southwest Washington Woodturners (Vancouver, WA)

www.southwestwashingtonwoodturners.com

**South Coast Woodturners** (Coos Bay, OR)

www.southcoastwoodturners.com

The Burl is a monthly newsletter publication of the Willamette Valley Woodturners.

Exec	utive Board	Non-Executive Positions		
President Vice President Secretary Treasurer Past President Board Position 1 Board Position 2	Marc Vickery Larry Curry Brian Skaar Dick Powell Jeff Zens Bruce Stangeby Randy Nichols	Webmaster Newsletter Editor Wood Gathering Librarian Glue/Supply Sales Steam-Up Coordinator Mentor Coordinator State Fair Coordinator Empty Bowls Coordinator Roster Editor Facilities Coordinator Video Coordinator CraftSupplies Order Beads of Courage Membership Director	Jeff Zens Brian Skaar Randy Nichols Roger Dirkx Jerry Lelack Jim Devorss Paul Hirt Kip Allen Darcy Tataryn Darcy Tataryn OPEN Marc Vickery Jeff Zens Mark Choitz Darcy Tataryn	

Send dues & other financial matters to:

Dick Powell 8110 NW Oak Creek Dr Corvallis, OR 97330 rlpowellsaf@gmail.com

Checks payable to: Willamette Valley Woodturners

Send changes to roster information (address, e-mail, phone#) to Dick Powell (rlpowellsaf@gmail.com)

Send all other club correspondence to the <u>clubs official address</u>:

P.O. Box 151 581 Lancaster Dr SE

Salem, OR 97317 <u>PrezWVW@gmail.com</u> Club e-mail: <u>wwwturners@gmail.com</u>